# Architecture and Algorithms of the Xphone Multimedia Communication System

### A. Eleftheriadis, S. Pejhan, and D. Anastassiou

Electrical Engineering Department and Center for Telecommunications Research Columbia University, New York, NY 10027, USA e-mail: [eleft,sassan,anastas]@ctr.columbia.edu

[the date of receipt and acceptance should be inserted later]

#### Abstract.

We describe the architecture and the algorithms used in Columbia University's "Xphone" multimedia communication system. The system assumes a "best-effort" operating system and network and provides facilities for call management, intraapplication scheduling for support of continuous data flow and integration with the windowing system, and synchronized video/audio acquisition/playback (locally or across a network) with minimized and bounded end-to-end delay. Synchronization is achieved using an algorithm based on time-stamps and device state information. The effects of jitter (delay variation) are mitigated using silence detection; the end-to-end delay is kept bounded using a restart mechanism. Finally, for live video sources, we describe a source bit-rate adaptation algorithm that maximizes the video image quality to the available network bandwidth and video display window size.

**Key words:** Multimedia communication systems – Media synchronization – Source rate control – Application development systems

## **1** Introduction

One of the enabling technologies for multimedia systems is video compression algorithms. Recent advances in compression technology for images and video (JPEG, MPEG-1, MPEG-2) have resulted in bandwidth reductions of two orders of magnitude, down to 1–2 Mbit/sec. In addition, the work of international standardization organizations and the increased interest in video applications for computers and consumer electronics products have resulted in VLSI implementations of these algorithms which can be used for the development of real systems (MPEG 1990; CCITT 1990; JPEG 1991; Anguilar et al. 1991; LeGall 1991; Liou 1991; Wallace 1991).

Video coding, however, is just one of the components of a multimedia system. The support of continuous, high-volume and real-time data (like video or audio) in both computers and networks represents a tremendous shift in design methodology, resulting in a re-evaluation of basic principles. Time dependency of information as a concept existed only in dedicated systems (e.g. the telephone network, or embedded systems); with multimedia, it becomes an issue for practically any application. The focal point of multimedia research is to provide bit-pipe characteristics (guaranteed bandwidth, low and constant delay, accurate synchronization) to packet-based systems, using algorithms and architectures that can be widely deployed.

The availability of some kind of real-time support from the underlying operating system and network is important for high-quality, wide-area multimedia communications, and is currently a very active area of research (see e.g. Clark et al. 1992, Habib and Saadawi 1992, Jamin et al. 1992, Zhang and Fisher 1992, and references therein). It is nevertheless possible to provide multimedia communication even in environments where delay uncertainty prevails (best-effort systems), albeit with some quality degradation. In addition, algorithms employed in non-real-time and real-time systems can be the same; although the latter will definitely perform better, the techniques used to achieve this performance can be similar (especially if the real-time support is not "hard"). Throughout this paper we assume the use of a best-effort operating system and network; in other words, no time-related guarantees are provided.

A number of systems and techniques have appeared in the literature, addressing various aspects of multimedia systems. Early efforts provided audio communication only (Aguilar et al. 1986). Some systems use analog video and audio communication (Ahuja and Ensor 1992), with the corresponding self-evident limitations in terms of media integration in user applications. A significant volume of work has been reported at the system architecture level (Dannenberg et al. 1992; Niko-laou 1990; Vonderweidt et al. 1991), describing the interface between applications and multimedia services and the latter's structure. In the area of media synchronization, a number of techniques have been proposed. These include incorporation of time constraints and scheduling of multimedia documents (Buchanan and Zellweger 1992; Kretz and Colaitis 1992; Little and Ghafoor 1990), media synchronization for database

Fig. 1. Xphone in a projection of the "multimedia systems space"

The structure of the paper is as follows. In Section 1 we briefly describe the architecture of the system, and show how the individual algorithms described later on are integrated. In Section 2 we describe our source bit-rate control algorithm. Section 3 describes the end-to-end delay properties of the system, and shows how silence detection has been employed for its reduction by a factor of 50%. In Section 4 we describe the audio/video synchronization algorithm used. We conclude the paper with a summary of the major points and future work plans in Section 5.

## 2 The Xphone System Architecture

The objective of the system is to provide distributed multimedia services to application programmers. In other words, Xphone is not an application per se, but rather a facility that multimedia system developers can employ for their specific needs. Basic features that had to be provided are:

- support for continuous data streams, such as video and audio, and intra-application scheduling,
- synchronization facilities, especially for video and audio, both locally and across a network connection,
- an easy to use and robust session management facility, and
- compatibility with existing interactive application environments and development practices (e.g. the X Window System).

It is not our intention to provide a specific multimedia object structuring like the one found in multimedia documents; such constructions are located hierarchically higher than Xphone, and can be easily accommodated by it.

The system comprises four main subsystems: call management, scheduling, network transport and media-specific support. The latter includes support for I/O operations for various media types and also the appropriate synchronization mechanisms (which for fine-grain synchronization are dependent on the media device specifics). In the following we briefly

## Fig. 3. Call state model

Consequently, a scheduling facility is provided so that: 1) software development can still be based on the established call-back architecture, and 2) continuity of data flow is guaranteed. In doing so, the facility has to be seamlessly integrated to the windowing environment; this has the additional benefit that existing applications will be able to use multimedia services with no modifications of their already developed code. In our software we provide support for the XView and X Toolkit Intrinsics packages (other toolkits can of course be easily added). The support consists of equivalent substitutes to main-loop control functions of these packages, which use the Xphone scheduler for window system event processing. Xphone event processing (e.g. a call request) is performed synchronously with the scheduler; in other words events are only dispatched between scheduler tasks in order to guarantee state consistency.

The scheduler can be seen as a static priority one, with the difference that tasks are usually not removed from the scheduling queue. The scheduler processes tasks in a round robin fashion, starting from the ones with highest priority. The application program has the option of restarting a round, hence skipping low priority tasks. Certain tasks – like windowing system event processing – are always given the highest priority, as they can adversely affect the interactive response time of the application.

Data I/O is performed via the scheduler as follows. Each medium (video, audio etc.) is assigned a unique identifier by the application. For each such medium read and write functions have to be provided. The former reads data from the medium device (or a storage device) and submits it to Xphone for network transmission. The latter receives data from Xphone, originating from the network, and plays it back on the medium device (or perhaps stores it in a file). These two functions are registered to the scheduler under the medium identifier with a specified priority. If the priority is non-zero, the scheduler will automatically invoke the read function when appropriate. The write function is invoked by the scheduler whenever a packet with data of this specific type is retrieved from the network. The system attempts to read data from the network between tasks and, if successful, it immediately dispatches them.

With this scheme, the application can guarantee continuous data flow with a single call to the scheduler that registers the appropriate I/O operations. The fact that event processing is synchronous greatly simplifies the application's code. Moreover, the overhead of these operations is very small, and when appropriately optimized allows the application to operate with very high performance.

## 2.3 Network Transport

The system currently uses the TCP/IP protocol stack, and hence the processing here is minimal. The system structures the transmitted data with a header which includes the medium id, packet length and time-stamp information. When a packet is received by Xphone, the header is transformed to a larger one which includes an entry for a "reception" time-stamp. This can be used later on for time keeping purposes (e.g. to monitor the end-to-end delay).

It is possible in a network connection to not be able to completely read or write a medium packet from or to the network. While network read operations may be incomplete (the system will complete the operation at a later time), write operations must be completed when ordered. Although an output queue could be used, it would increase the end-to-end delay considerably. To avoid this problem and also to help increase throughput, after incomplete write attempts a read operation is performed which, if successful, will dispatch a packet to the appropriate medium write function. The incomplete write attempt is then resumed.

## 2.4 Media-Specific Support

This component is responsible for handling I/O and control operations for the various media types. These operations depend heavily on the specific hardware platform selected, and its accompanying software interfaces. In our environment the audio hardware is treated at the application level as a regular UNIX device, while the XVideo board is operated through X Window based operations. Although a generic device interface would help application developers (and it has frequently been proposed in the literature), it is extremely difficult to capture the richness of the various interfaces under a single entity. In addition, layering such a generic interface on top of differing native interfaces may degrade performance. Our approach consists of providing support for I/O operations that conform to the Xphone scheduler interface, but allowing the application the option to fully control other operations (e.g. the video window size or its placement in a user interface).

Media synchronization is performed in this component, as it heavily depends on the specifics of the implementation. Synchronization in our system is based on time-stamps, which are placed by the acquisition routines (the media read functions) in the medium data header. Fine-grain inter-media synchronization (basically between video and audio) is performed by supervised output; the media write routines of the media types to be synchronized are encapsulated under a single write operation which performs the necessary decisions and invokes the appropriate media write operations when necessary. Coarsegrain synchronization can be effected by the time-stamp time line.

In the current implementation, the system uses the Sun audio device which provides 8-bit  $\mu$ -law companded audio at an 8 KHz sampling rate, and the XVideo board from Parallax Graphics which provides "on-demand" JPEG coded video frames of sizes up to NTSC resolution (640 × 480). On-demand implies that frame acquisition/playback and compression/decompression are under complete program control; in other words, there is no buffering of the video source at the device driver level (as opposed to audio which is continuously sampled).

# **3 Source Bit-Rate Control**

An important parameter of a multimedia communication system is the target bit-rate of video. Factors affecting its selection include the available network resources, the capabilities of the computer hosting the video codec, as well as the structure of the codec itself. For example, the bandwidth provided by today's local and wide area networks spans more than an order of magnitude, from 10 Mbps Ethernet to 100 Mbps or more with FDDI and ATM. Most importantly, in environments where the network does not provide guaranteed bandwidth or delay, the available bandwidth, as seen by the application, is often highly variable. Use of a constant target bit-rate in this case may adversely affect both the end-to-end delay of the system and the video frame rate (the latter will be affected when on-demand video coding or frame skipping is used).

The capabilities of the host computer also place limitations on the system performance, as there are specific limits of data throughput sustainable by the various components (bus, CPU etc.). Finally, the actual codec used has a dominant effect on the range of achievable bit-rates, as it directly controls both the compression ratio and the maximum attainable frame rate. In cases where the compression paremeters are fixed, the only possible way to control the source rate is by modifying the frame rate. Most codecs (including JPEG), however, have the capability to trade-off image quality and bit-rate. By exploiting this capability, one can adapt to large variations of the network load. The algorithm described here assumes the use of the JPEG compression algorithm, and it also provides for adaption of the source rate to video display window size (possibly performed by the user).

The JPEG algorithm for still image compression could be briefly described as follows (JPEG 1991; Wallace 1991). Each color component of the original image is divided into non-overlapping blocks of  $8 \times 8$  pixels. Each block is first offset by  $-2^{P-1}$ , where P is the number of bits per color component (8 for true color). It is then transformed by a Forward Discrete Cosine Transform to yield 64 frequency coefficients. These coefficients are then quantized according to an implementation-dependent quantization table which is under user control. High frequencies, to which the human eye is less sensitive, are quantized using a coarse step size, while low frequency components are subject to a much finer quantization. This quantization step is the principle source of lossiness in the JPEG algorithm. Next, the quantized coefficients are rearranged in ascending order of spatial frequency by starting with the DC (top-left) coefficient and proceeding in a zig-zag manner. The DC coefficients are then differentially encoded. The other 63 coefficients are run-length encoded to produce a string of zero AC coefficients followed by a non-zero AC coefficient. The run-lengths are then entropy coded (Huffman or arithmetic coding) to achieve compression. Huffman tables are also customizable. At the decoder the reverse procedure takes place.

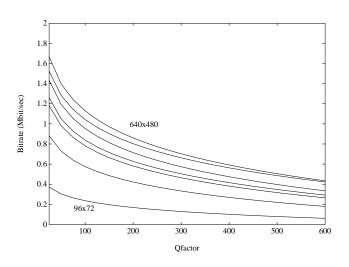
By varying the quantization tables, applications can achieve a trade-off between compression ratio and output image quality: the coarser the quantization, the higher the compression ratio since the quantized coefficients will be smaller and the strings of zeros preceding a non-zero coefficient longer. The quality of the output image, however, will become poorer. In the specific video coding equipment that we used, the quantization process is controlled by a single parameter Q; the higher the value of Q, the coarser the quantization. In addition, the achievable frame rate is an increasing function on Q (a higher Q yields a higher frame rate). This is due to various system-level (bus, device driver etc.) bandwidth bottlenecks.

In order to adapt to network load and image size variations, it is necessary to find an explicit relationship between Q, the source bit-rate and the image size. An analytical derivation of such a formula is not possible, as the resultant bit-rate is dependent on the source material. We have derived such a relationship by fitting a non-linear model to experimentally obtained data. We have used 18 different image sizes ranging from  $96 \times 72$  to  $640 \times 480$  (aspect ratio 4/3). For each image size, several minutes of video data (head and shoulders) were recorded and played back, for values of Q ranging from 25 up to 600 (in steps of 25). For each such combination, an average source bit-rate was estimated (using the instantaneous values of frame size over inter-frame time). These values where fitted using minimum squared error techniques to the following nonlinear model:

$$B = p_1(W) + p_2(W)\log(Q)$$
(1)

where *B* is the source bit-rate in Mbps (here 1 Mbit =  $1024 \times 1024$  bits), *W* is the image area (measured in pixels), and  $p_1(\cdot)$  and  $p_2(\cdot)$  are 5-th order polynomials.

The selection of this specific model was based on its total squared error performance. The coefficients of  $p_1$  and  $p_2$  are given in Table 1. Figure 4 depicts the relationship between B and Q for various values of W. We should note that a tradeoff exists between the extent of the applicability of the model (in terms of the values for  $p_1$  and  $p_2$ ) for various video material, and the performance that it allows to be achieved. Furthermore,



**Fig. 4.** B(Q) for various image sizes

**Table 1.** Coefficients of  $p_1(x)$  and  $p_2(x)$  in Eq. 1

	$p_1$	$p_2$
$x^0$	0.1290	-0.0463
$x^{1}$	5.3007e-05	-1.6840e-05
$x^2$	-7.7014e-10	2.5060e-10
$x^3$	5.3620e-15	-1.7803e-15
$x^4$	-1.7126e-20	5.7934e-21
$x^5$	2.0236e-26	-6.9550e-27

it should be emphasized that the above model encompasses the whole video subsystem (i.e. acquisition, encoding, transfer to main memory via the system's bus), and not just the encoder.

Our algorithm employs Eq. (1) to adapt to network load variations as follows. The system (video input function) maintains an estimate of the available network bandwidth, based on measurements of actual throughput of the video stream only. This is given by the average frame length times the average frame rate, over a 10-frame window. Every 10 frames, this estimate is consulted and a possibly new value of Q is selected. Assume that B(t) is the current bandwidth estimate, W(t) the current image area, and Q(t) is the current value of Q, as shown in Fig. 5. Then under no network load, the output bitrate would be given by:  $B(t) = p_1(W(t)) + p_2(W(t)) \log(Q(t))$ . If the network is loaded, then the actual bit-rate observed will be lower, say  $\hat{B}(t)$ , corresponding to a Q value given by:

$$\hat{Q}(t) = 10^{\frac{\hat{B}(t) - p_1(W(t))}{p_2(W(t))}} .$$
<sup>(2)</sup>

By selecting this new value, and hence moving from the operating point  $A_1$  to  $A_3$  in Figure 5, the system can lower its bandwidth requirements, and yet maintain a sufficiently high frame rate. This, of course, has the effect of degrading spatial image quality; the objective here is to sustain a frame rate which may already be marginally acceptable, by tolerating a small degradation in spatial resolution.

It should be noted that the measured bandwidth cannot exceed the one specified by Eq. 1 (although this may some times

1.2 F(t) B(t), F(t)/10, Q(t)/300 0.6 0.2 R(f Q(t) 0 0.2 0.4 0.6 0.8 1.2 1.4 1.6 1.8 2 1 x10<sup>5</sup> Time (milliseconds)

**Fig. 6.** Q adaptation mapping  $(\Delta Q = Q(t) - \hat{Q}(t), \Delta Q' = Q(t + \delta t) - \hat{Q}(t))$ 

Fig. 7. Adaptation of Q to network load

# 4 End-To-End Delay

The end-to-end delay in audio communication systems is a very important factor, and is limited by the requirements imposed for human interaction. Acceptable end-to-end delay values prescribed for long-distance telephony are in the range of a few hundred milliseconds. Consequently, and since video in the Xphone system is on-demand coded, the end-to-end delay requirements are dictated by that of the audio signal, which is subject to a constant output processing rate.

We define the end-to-end delay as the time between acquisition and playback of an audio sample. This delay consists of several components. Firstly, there is the acquisition time of the samples of an audio frame. Additional delay is introduced by network transmission, which includes transport and lower layer protocol processing and physical transmission of Fig. 9. Restart protocol for end-to-end delay bounding

message, it knows that no more audio packets are on the way. It then starts to monitor its audio buffer, and once it is empty it sends a RESUME message to the transmitter. When the transmitter receives this RESUME message, it resumes normal operation. Note that the restart procedure should only be seldomly used, as it interrupts the communication process. The duration of a restart procedure – and hence of communication disruption – follows closely the current end-to-end delay. The actual estimation of the end-to-end delay is described below.

In order to mitigate the adverse effects of jitter, we employed silence detection in the audio signal. Silence detection is widely used for bandwidth reduction purposes in voice communication; here, however, we also use the silence parts of the speech signal to reduce the end-to-end delay. Essentially, silent parts of audio provide "relief" periods in which the output buffer is allowed to drain. The waiting time at the output buffer is then considerably reduced. The effectiveness of this technique is directly related to the speech activity factor, which for telephone conversations is approximately 50 %. In our system we have found that the activity factor is actually lower (around 40 %) due to the effect of the higher end-to-end delay (similar to a long distance connection). Clearly, in the case of an audio stream with no silence such an algorithm will have no effect. We should note that an alternative approach in which the output buffer occupancy is reduced by selectively discarding very small audio segments (receiver drops) suffers from very rapid deterioration of speech quality due to temporal non-linearities.

The silence detector that we have employed is triggered by the difference between successive samples of audio. We opted here for simplicity, and minimal processing overhead. Silence detection is always performed on a frame-by-frame basis, and is applied from the beginning of the frame until a non-silent part is reached. To avoid erroneous decisions, an initial segment of a frame is classified as silence only if it is at least one third of the frame's total length. For the same purpose, the first silent part detected after a non-silent one

In order to demonstrate the effectiveness of the technique, the end-to-end delay was estimated with and without the use of silence detection. The estimates (which are also used to trigger the restart protocol) are based on per-frame measurements of the abovementioned three principal components of the end-toend delay (i.e. acquisition time, transmission delay, and output queueing), averaged over a window of size 10. The acquisition time is simply given by the ratio of the length of the frame (including silence, if any) to the audio sampling rate. The output queueing time can similarly be computed by the ratio of the current output buffer occupancy to the audio sampling rate. The estimation of the transmission delay is more involved, as timing information from a single host has to be used in order to avoid clock synchronization problems. For this purpose, transmission delay is estimated as half the round-trip delay. The latter is obtained by sending a special packet with no data, that is being immediately transmitted back to the sender. The round-trip delay is then the difference between the time this packet was sent, and the time it was received. A new estimate is obtained between successive audio frame acquisitions. Due to the very small frame header size the added overhead is quite small. Moreover, the whole process is completely transparent to the application as it only involves the registration of the appropriate modules to the Xphone scheduler during initialization. The accuracy of this transmission delay estimate is restricted by a number of factors; in all cases however where it is used (performance evaluation and restart triggering) an error of few tens of milliseconds is not significant.

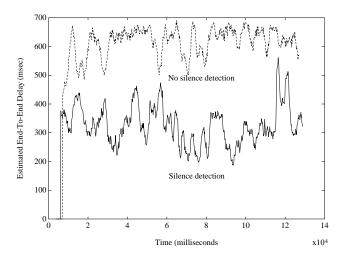


Fig. 10. Estimated end-to-end delay with and without silence detection

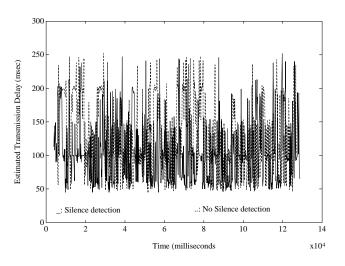


Fig. 11. Estimated transmission delay with and without silence detection

Figure 10 compares the estimated end-to-end delay with and without silence detection, over two 2-minute sessions. A speech activity factor of 50 % was maintained. To demonstrate that the two experiments were carried out under similar conditions (i.e. network load), the estimated transmission time for both cases is shown in Fig. 11. As can be seen, the endto-end delay with the use of silence detection has effectively been kept around 300 milliseconds, whereas with no silence detection it reached 600 milliseconds.

## 5 Audio/Video Synchronization

Synchronization is an essential part of any multimedia system, regardless of local or distributed (across a network) operation. Synchronization can be intra-medium (or rate synchronization) where it pertains to maintaining the natural rate of the source (e.g. 64 Kbit/sec audio), or inter-media where it guarantees that the explicit (user specified) or implicit (as in audio and video) time relationships between different media types are enforced. On the basis of different timing scales between the synchronization requirements of different media types, one can also distinguish between fine-grain and coarse-grain synchronization. The latter refers to cases where the misadjustment tolerances are larger than those posed by video and audio (which are in the order of tens of milliseconds). An example of this case is the display of a still image and its associated text.

The most difficult task is the fine-grain, inter-media synchronization between video and audio, as the tolerances prescribed by human perception criteria are very tight. Here we describe the algorithms that we have developed to attack this problem. The results we obtained were very good, as judged by subjective evaluation. An objective evaluation of synchronization requires a sophisticated setup that allows the realtime playback of test video and audio material, their real-time digital acquisition at the other end of the system, and the

#### Fig. 12. Audio output buffer occupancy

samples/sec). In Fig. 12 we depict the audio buffer occupancy evolution until the time of the *j*-th video frame's arrival  $t_{v_j}^r$ .

The first task of the algorithm is to position itself in the playback time-line. To that end, it must find the acquisition time-stamp of the currently played (or last played, if the output buffer is empty) audio frame, which may not be the most recently received. For this purpose, a finite history of received audio frames is kept, and the audio output buffer occupancy is queried  $(O(t_{v_i}^r))$ ). This audio frame history is scanned until an audio frame  $\vec{k}$  is found which satisfies:

$$\sum_{i=k}^{l} L(a_i) \ge O(t_{v_j}^r) > \sum_{i=k+1}^{l} L(a_i) , \qquad (3)$$

where  $L(a_i)$  denotes the length of the *i*-th audio frame in samples, and l is the most recent audio frame received.

We assume now that silence detection is not used, and distinguish between two different cases: 1)  $O(t_{y,i}^r) = 0$ , and 2)  $O(t_{v_i}^r) \neq 0$ . The first case implies that the audio output buffer is in "starved" state (with the corresponding consequences in the end-to-end delay), and that the last audio frame has already been played out. The synchronization algorithm then decides to drop or queue the video frame, depending on if  $t_{a_k}^a$  is greater or less than  $t^a_{v_i}$  respectively (note that the audio time-stamp refers to the end of the audio frame). In the second case, the decision has three branches, i.e. drop, playback or queue. The criteria are:

- 1. if  $t_{v_j}^a < t_{a_{k-1}}^a$  then drop, 2. if  $t_{a_{k-1}}^a \le t_{v_j}^a < t_{a_k}^a$  then play back, and 3. if  $t_{a_k}^a \le t_{v_j}^a$  then queue.

When no information is available for the k - 1-th audio frame, then the estimate  $t_{a_k}^a - L(a_k)/r_a$  is used instead of  $t_{a_{k-1}}^a$ . Due to time-stamp inaccuracy, incorrect decisions may be made if this estimate was used all the time. Clearly, as the end-to-end delay increases, both the video and audio output queues will increase in occupancy. Whenever the synchronization decision

is initiated, it processes all video frames currently resident in the video output queue until it is either empty, or a frame that has to be queued up (wait) is found.

When silence detection is used, the audio frame headers of completely silent frames are still transmitted to the receiver; for frames which part of them is silence, its length is conveyed in the frame header. In this case, an audio buffer occupancy of zero does not always designate starvation, since it may correspond to a silent part. Moreover, this silent part may belong to an audio frame that has not yet arrived and hence it is not possible to accurately decide if the situation is normal or abnormal. For this purpose, the three-part decision described above is employed in all cases, except when the audio buffer occupancy is zero and the last audio frame received was not entirely silence (note that when occupancy is zero, the last audio frame received is always the reference one). When this happens and the video acquisition time-stamp satisfies  $t_{a_{k-1}}^a \leq$  $t_{v_i}^a < t_{a_k}^a$  (criterion 2), then the video frame is dropped. In the case where a video frame is queued up but the following audio frame is silence then this algorithm will cause a slight delay in the video frame's playback; since this however corresponds to silence, there is no synchronization problem.

We should note that with the above bounded synchronization scheme, long-term intra-medium synchronization for video is maintained, although its short-term, local accuracy is traded-off with audio/video inter-media synchronization. This tradeoff is more heavily pronounced with a high video/audio interleave factor, which in turn depends on the video acquisition hardware and the audio input buffering. In our system this factor is typically 1:1 or 2:1. For much higher values – or if the video encoding/decoding processes are highly assymetric in terms of delay – an extra control step would be required for intra-medium synchronization of video packets during the time their associated audio packet was played back. For normal video frame rates (up to 30 frames per second) and a configurable audio input buffer it is always possible to enforce a low interleave factor, and hence avoid any such complication.

## 6 Concluding Remarks

We have presented the architecture and the algorithms used in the Xphone multimedia communication system. This system assumes the use of a best-effort operating system and network, and provides for synchronized video/audio playback with bounded and minimized end-to-end delay, as well as source bit-rate adaptation to the network load. The major points of the paper can be summarized as follows:

- intra-application scheduling is essential for the transparent support of continuous, multimedia data flow and for achieving seamless integration with interactive windowing environments,
- modeling of the source bit-rate can be very effectively used to maximize video quality according to the available network bandwidth, and also to adapt to changing video display window sizes,

- silence detection together with a restart mechanism is a very efficient mechanism for reducing and bounding the end-to-end delay, and
- adequate video/audio synchronization is possible, even with no real-time support.

Using the above techniques, the current system's implementation was shown to achieve a frame rate of 8 frames/sec for a frame size of  $320 \times 240$ , an average bit-rate of 1 Mbit/sec (full-duplex) and an average end-to-end delay of 250-300 msec.

Further improvements can be achieved by a number of ways. For example, the end-to-end delay can be further minimized by reducing the audio acquisition buffer size, by applying a more sophisticated silence detection algorithm, and by coding the companded audio signal. Quality can also be improved by applying echo cancellation techniques; the current levels of end-to-end delay can generate undesirable echo phenomena, the severity of which depends heavily on the quality of the audio equipment used (for example it can be completely eliminated with the use of a high-quality lavalier microphone). The video source rate bit-rate control algorithm can also be improved by providing a mechanism that will enable adaptive calibration of the bit-rate model been used.

Finally, a considerable improvement in overall performance can be attained by substituting the TCP layer with an unreliable one that would, however, be able to recover in cases of errors with no retransmissions. Although full reliability is desirable for audio, packet losses can be tolerated for video. As the three primary components of multimedia communication systems (codec, computer and network) have competing requirements, techniques such as those described in this paper will become essential for their smooth cooperation.

#### References

- MPEG (1990) Coding of Moving Pictures and Associated Audio. Committee Draft of Standard ISOI1172: ISO/MPEG 90/176
- CCITT (1990) Video Codec for Audio Visual Services at  $p \times 64$  kbits/s. Recommendation H.261, CDM XV-R 37-E
- JPEG (1991) Digital Compression and Coding of Continuous-Tone Still Images. ISO/IEC JTC1 Committee Draft 10918
- Aguilar L, Garcia-Luna-Aceves J J, Moran D, Craighill E J, and Brungardt R (1986) Architecture for a Multimedia Teleconferencing System. In: Proceedings of the ACM SIGCOMM '86 Symposium, pp 126–136
- Ahuja S R, Ensor J R (1992) Coordination and Control of Multimedia Conferencing. IEEE Communications Magazine 30(5):38–43
- Ang P H, Ruetz P A, Auld D (1991) Video Compression Makes Big Gains. IEEE Spectrum 28(10):16–19
- Buchanan M C, Zellweger P T (1992) Scheduling Multimedia Documents Using Temporal Constraints. In: Proceedings of the 3rd International Workshop on Network and Operating System Support for Digital Audio and Video, pp 223–235
- Clark D D, Shenker S, Zhang L (1992) Supporting Real-Time Applications in an Integrated Services Packet Network. In: Proceedings of the ACM SIGCOMM '92 Conference, pp 14–26

- Dannenberg R B, Neuendorffer T, Newcomer J M, Rubine D (1992) Tactus: Toolkit-Level Support for Synchronized Interactive Multimedia. In: Proceedings of the 3rd International Workshop on Network and Operating System Support for Digital Audio and Video, pp 264–275
- Habib I W, Saadawi T N (1992) Multimedia Traffic Characteristics in Broadband Networks. IEEE Communications Magazine 30(7):48–54
- Jamin S, Shenker S, Zhang L, Clark D D (1992) An Admission Control Algorithm for Predictive Real-Time Serive. In: Proceedings of the 3rd International Workshop on Network and Operating System Support for Digital Audio and Video, pp 308–315
- Jeffay J, Stone D L, Smith F D (1994) Transport and Display Mechanisms for Multimedia Conferencing Across Packet-Switched Networks. Computer Networks and ISDN Systems (to appear)
- Jeffay K, Stone D L, Talley T, Smith F D (1992) Adaptive, Best-Effort Delivery of Digitao Audio and Video Across Packet-Switched Networks. In:Proceedings of the 3rd International Workshop on Network and Operating System Support for Digital Audio and Video, pp 1–12
- Kretz F, Colaitis F (1992) Standardizing Hypermedia Information Objects. IEEE Communications Magazine 30(5):60–70
- LeGall D (1991) MPEG: A Video Compression Standard for Multimedia Applications. Communications of the ACM 34(4):46–58
- Liou M (1991) Overview of the  $p \times 64$  kbit/s Video Coding Standard. Communications of the ACM 34(4):59–63
- Little T D C, Ghafoor A (1990) Synchronization and Storage Models for Multimedia Objects. IEEE Journal on Selected Areas in Communications 8(3):413–427
- Nikolaou C (1990) An Architecture for Real-Time Multimedia Communication Systems. IEEE Journal on Selected Areas in Communications 8(3):391–400
- Ramanathan S, Rangan P V (1992) Continuous Media Synchronization in Distributed Multimedia Systems. In: Proceedings of the 3rd International Workshop on Network and Operating System Support for Digital Audio and Video, pp 289–296
- Vonderweidt G, Robinson J, Toulson C, Mastronardi J, Rubinov E, Prasada B (1991) A Multipoint Communication Service for Interactive Applications. IEEE Transactions on Communications 39(12):1875–1885
- Wallace G K (1991) The JPEG Still Picture Compression Standard. Communications of the ACM 34(4):30-44
- Zhang H, Fisher T (1992) Preliminary Measurement of the RMTP/-RTIP. In: Proceedings of the 3rd International Workshop on Network and Operating System Support for Digital Audio and Video, pp 173–184